

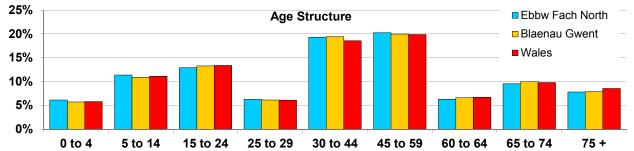
0%

Ebbw Fach North

Census 2011 Statistics Overview Ebbw Fach North Valley Profile

Note: Bold value in a grey cell highlight a notable difference for the ward compared to Blaenau Gwent or Wales

Population	Ebbw Fach North	Blaenau Gwent	Wales
Total	14,973	69,814	3,063,456
Males	7,418	34,325	1,504,228
Females	7,555	<i>35,489</i>	1,559,228
Age Structure	Ebbw Fach North	Blaenau Gwent	Wales
0 to 4	6.1%	5.8%	5.8%
5 to 14	11.4%	10.9%	11.1%
15 to 24	12.9%	13.3%	13.4%
25 to 29	6.3%	6.1%	6.1%
30 to 44	19.3%	19.4%	18.6%
45 to 59	20.3%	20.0%	19.9%
60 to 64	6.3%	6.6%	6.7%
65 to 74	9.5%	10.0%	9.8%
75 +	7.8%	7.9%	8.6%
Mean age of population	40.0	40.5	40.6
Median age of population	41.0	41.0	41.0

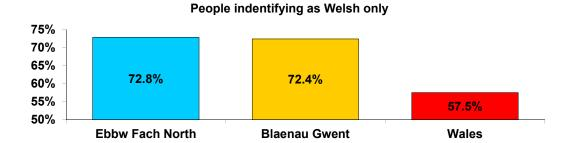


Ethnic Groups		Ebbw Fach North	Blaenau Gwent	Wales
White		98.3%	98.4%	95.6%
Asian or Asian British		0.6%	0.5%	1.8%
Black or Black British		0.1%	0.1%	0.6%
Chinese		0.3%	0.2%	0.4%
Mixed Ethnicity		0.6%	0.6%	1.0%
Other Ethnicity		0.1%	0.1%	0.5%
2% B	sian or Asian British Black or Black British Chinese Mixed Ethnicity Other Ethnicity	Non White Ethnic Gro	1.8%	
0.6%	0.6%	0.5%	0.6%	0.5%
0.19	0.1%	0.20/	1%	

Identity	Ebbw Fach North	Blaenau Gwent	Wales
People indentifying as Welsh only	72.8%	72.4%	57.5%

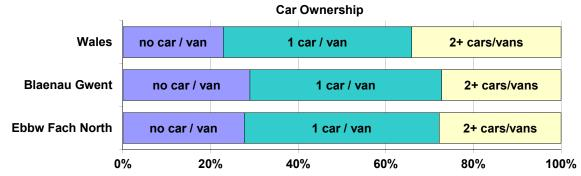
Blaenau Gwent

Wales

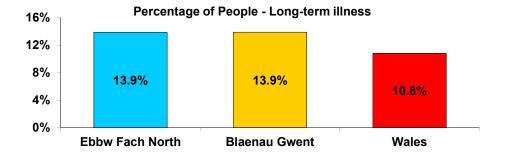


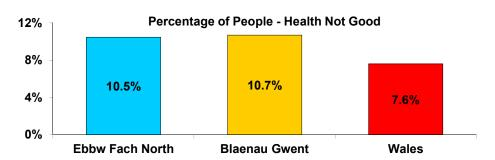
Knowledge of Welsh		Ebbw Fach North	Blaenau Gwent	Wales
People aged 3+ with s	kill(s)	12.1%	11.5%	26.7%
Understands spoken W	elsh only	2.4%	2.2%	5.3%
Speaks Welsh only		1.6%	1.5%	2.7%
Speaks and Reads only	/	0.6%	0.6%	1.5%
Speaks, reads and write	es Welsh	5.8%	5.5%	14.6%
Other Combinations of	Welsh	1.6%	1.7%	2.5%
30%	F	People aged 3+ with skill(s)		_
20% -				
10% -			26.7%	
0%	12.1%	11.5%		
0 /0	Ebbw Fach North	Blaenau Gwent	Wales	ı

Car Ownership per Household	Ebbw Fach North	Blaenau Gwent	Wales
no car / van	27.7%	29.0%	22.9%
1 car / van	44.5%	43.8%	43.0%
2+ cars/vans	27.8%	27.3%	34.1%
All cars/vans in the area	6,994	32,478	1,597,823



Health	Ebbw Fach North	Blaenau Gwent	Wales
People with long-term illness	27.1%	27.2%	22.7%
Working age with long-term illness	13.9%	13.9%	10.8%
People whose health was good	72.9%	72.5%	77.7%
People whose health was not good	10.5%	10.7%	7.6%
People who provide unpaid care	12.1%	12.5%	12.1%

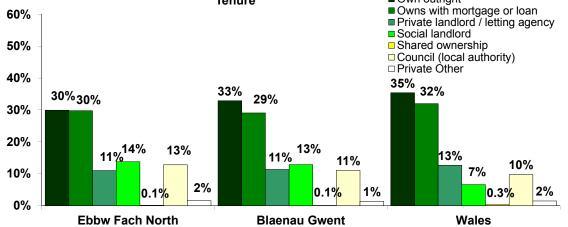




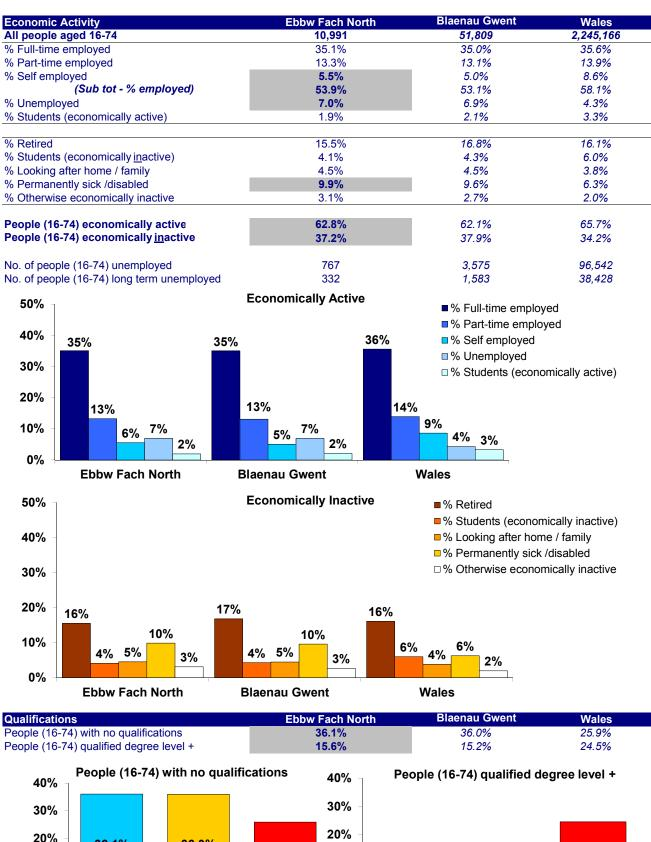
Housing Spaces	Ebbw Fach North	Biaenau Gwent	Wales
Household spaces with residents	6,416	30,416	1,302,676
Vacant household spaces	270	1,536	82,845

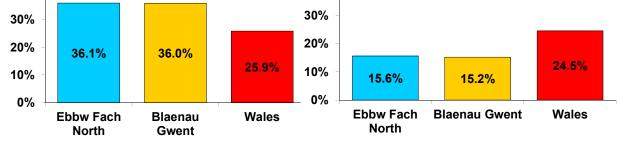
ousehold Type	Ebbw Fach North	Blaenau Gwent	Wales
etached house/bungalow	12.0%	11.0%	27.7%
emi-detached house/bungalow	28.8%	26.7%	31.0%
erraced house (including end terrace)	47.7%	52.2%	27.8%
urpose-built flats/tenement	9.2%	8.0%	9.6%
onverted / shared house (inc. bed sits)	0.8%	0.9%	2.4%
lat in commercial building	1.3%	1.2%	1.0%
aravans/mobile home etc.	0.2%	0.1%	0.4%
100% 80% 60% 48%	Household Type 52%	■ Terraced house (including en ■ Semi-detached house/bungal ■ Detached house/bungalow ■ Purpose-built flats/tenement ■ Converted / shared house (in □ Flat in commercial building □ Caravans/mobile home etc.	ow
29%	27%	28% ^{31%} 28%	
20% 12% ₉ % 1% 1%	11% 8% 1% 1%	10%	1%
Ebbw Fach North	Blaenau Gwent	Wales	ı

Ebbw Fach North	Blaenau Gwent	Wales	
Household Tenure	Ebbw Fach North	Blaenau Gwent	Wales
Owner occupied households	59.9%	62.1%	67.7%
Own outright	29.9%	32.9%	35.4%
Owns with mortgage or loan	29.8%	29.1%	32.0%
Shared ownership	0.1%	0.1%	0.3%
Rented households	39.3%	36.8%	30.6%
Council (local authority)	12.8%	11.1%	9.8%
Social landlord	13.8%	12.9%	6.6%
Private landlord / letting agency	11.0%	11.4%	12.7%
Private Other	1.6%	1.4%	1.5%
	Tenure	■ Own outright	
60% ¬		Owns with mortgage or lo	
		Private landlord / letting a	igency
50%		Social landlordShared ownership	
30 /0 ·		□ Council (local authority)	



Occupancy Rating (Bedrooms)	Ebbw Fach North	Blaenau Gwent	Wales
All Households	6,416	30,416	1,302,676
of +2 or More	32.6%	32.6%	39.8%
of +1	38.7%	40.3%	35.5%
of 0	25.2%	23.7%	21.6%
of -1	3.2%	3.1%	2.7%
of -2 or Less	0.3%	0.4%	0.4%
80% - Occ 70% - 60% -	cupancy Rating (Bedrooms)	■ of +: ■ of +: ■ of 0	
30% 40% 30% 20% 10% 0%	24% 33% 24% 3% 0.4%	22%	2 or Less 0.4%
Ebbw Fach North	Blaenau Gwent	Wales	'





Source: Office for National Statistics. © Crown Copyright 2012. Licensed under the Open Government Licence v.1.0 If you have any queries with any information provided please contact Paul Jones, LSB Officer, 01495 355083