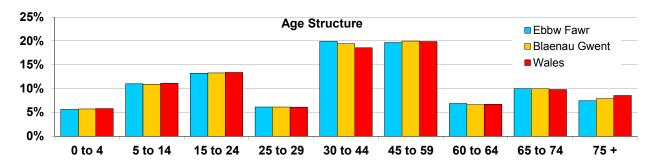
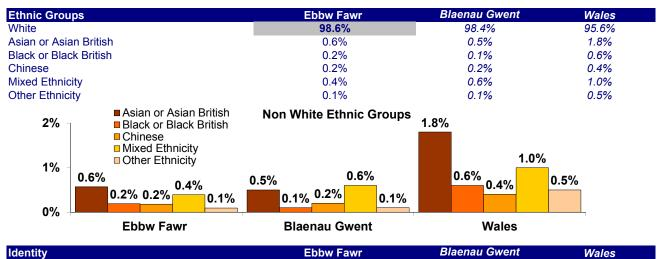


## Census 2011 Statistics Overview Ebbw Fawr Valley Profile

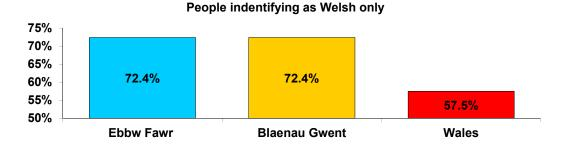
Note: Bold value in a grey cell highlight a notable difference for the ward compared to Blaenau Gwent or Wales

Population	Ebbw Fawr	Blaenau Gwent	Wales
Total	23,340	69,814	3,063,456
Males	11,435	34,325	1,504,228
Females	11,905	35,489	1,559,228
Age Structure	Ebbw Fawr	Blaenau Gwent	Wales
) to 4	5.7%	5.8%	5.8%
5 to 14	11.0%	10.9%	11.1%
5 to 24	13.2%	13.3%	13.4%
25 to 29	6.2%	6.1%	6.1%
0 to 44	19.9%	19.4%	18.6%
5 to 59	19.7%	20.0%	19.9%
i0 to 64	6.9%	6.6%	6.7%
5 to 74	10.0%	10.0%	9.8%
75 +	7.4%	7.9%	8.6%
Mean age of population	40.3	40.5	40.6
Median age of population	41.0	41.0	41.0





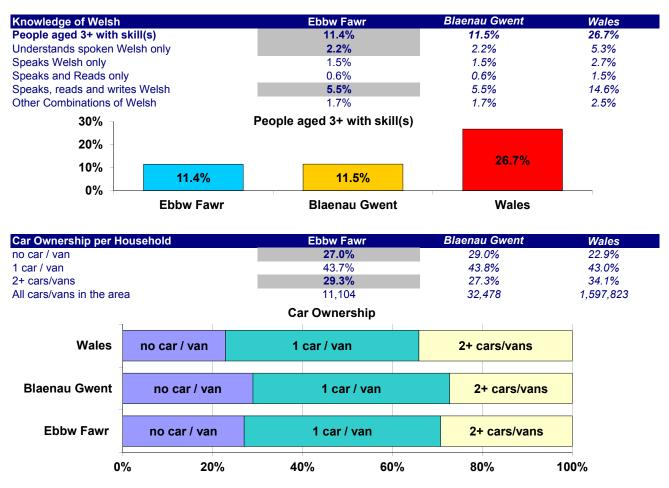
People indentifying as Welsh only



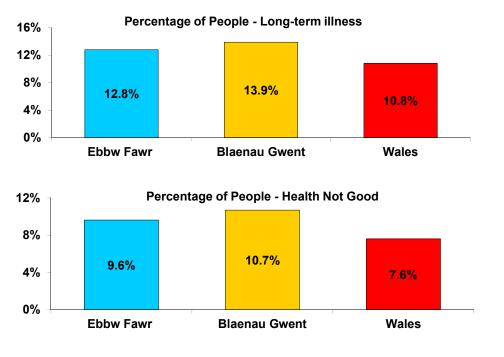
72.4%

72.4%

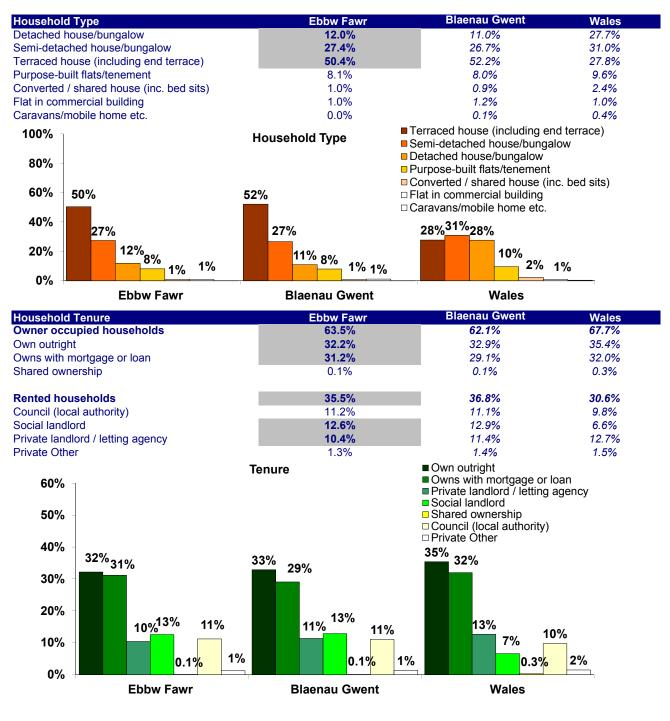
57.5%

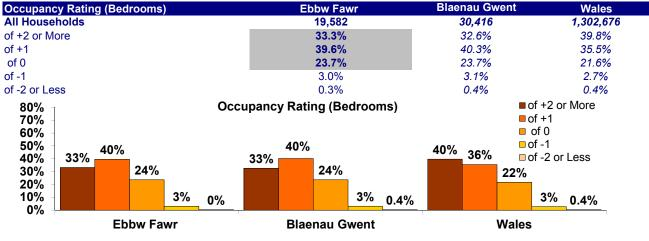


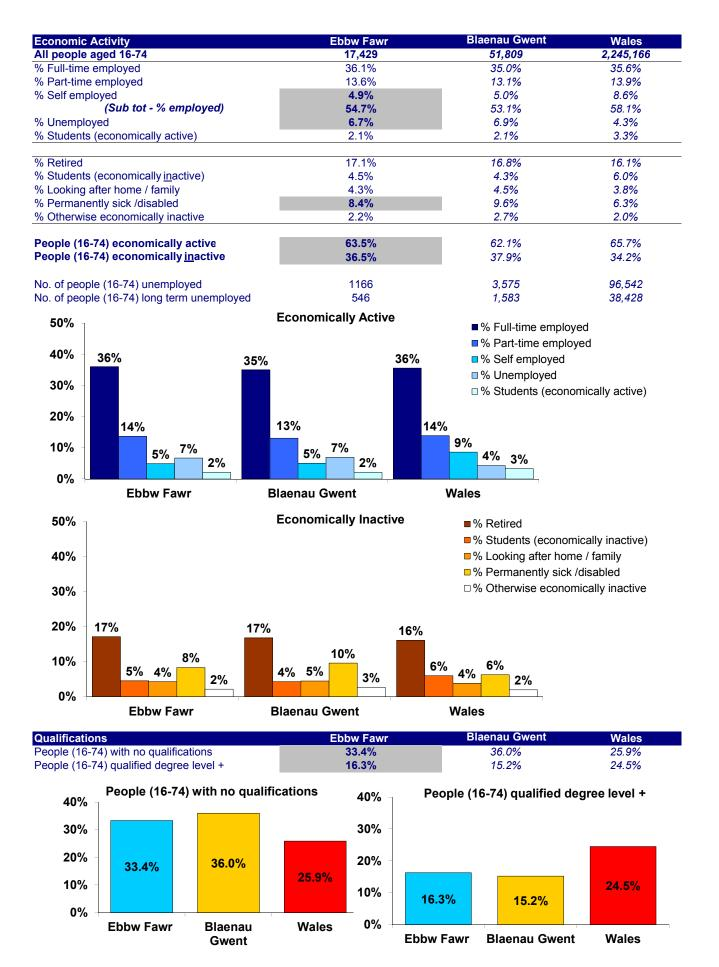
Health	Ebbw Fawr	Blaenau Gwent	Wales
People with long-term illness	25.4%	27.2%	22.7%
Working age with long-term illness	12.8%	13.9%	10.8%
People whose health was good	74.4%	72.5%	77.7%
People whose health was not good	9.6%	10.7%	7.6%
People who provide unpaid care	12.4%	12.5%	12.1%



Housing Spaces	Ebbw Fawr	Blaenau Gwent	Wales
Household spaces with residents	9,990	30,416	1,302,676
Vacant household spaces	504	1,536	82,845







**Source:** Office for National Statistics. © Crown Copyright 2012. Licensed under the Open Government Licence v.1.0 If you have any queries with any information provided please contact Paul Jones, LSB Officer, 01495 355083